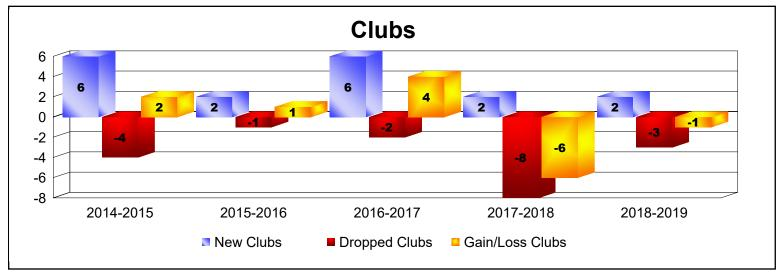
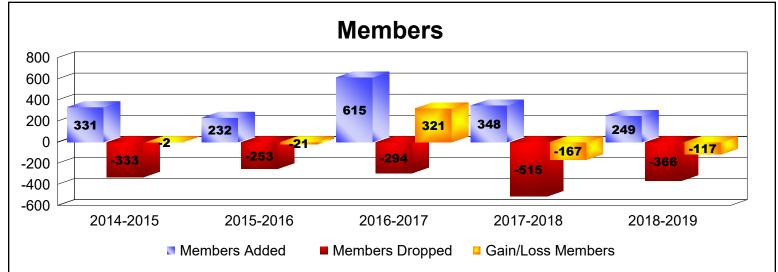
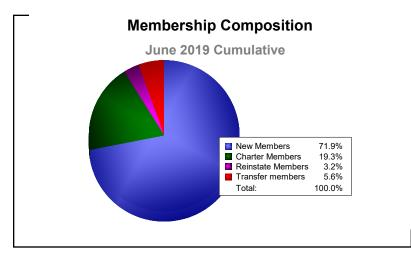
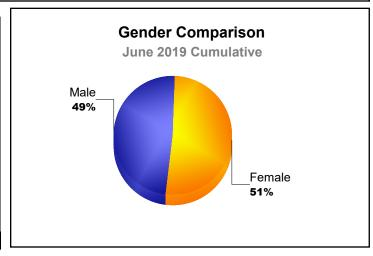
District H 4 As of June 2019 Cumulative

Year	New Clubs	Dropped Clubs	Gain/ Loss Clubs	New Members	Charter Members	Reinstate Members	Transfer Members	Total Member Added	Total Members Dropped	Gain/ Loss Members
2014-2015	6	-4	2	135	185	8	3	331	-333	-2
2015-2016	2	-1	1	143	65	21	3	232	-253	-21
2016-2017	6	-2	4	458	149	7	1	615	-294	321
2017-2018	2	-8	-6	227	50	64	7	348	-515	-167
2018-2019	2	-3	-1	179	48	8	14	249	-366	-117
Average	4	-4	0	228	99	22	6	355	-352	3









MBR0065 Page 1 of 1 10/23/2019 1:29:18PM